Blue and LMS Integrations

From planning to implementation







Our Panelists

Ginny Cockerill

Associate Director, Office of Institutional Research and Assessment (OIRA)





Catherine Crouch

Business Systems Analyst Sr. ITS Teaching and Learning





Gloria Eccleston

Director, Online Learning & Services
Center for Interactive Teaching & Learning





Stephen Rektenwald, M.Ed.

Assistant Director of Innovation Foundry and Educational Technology













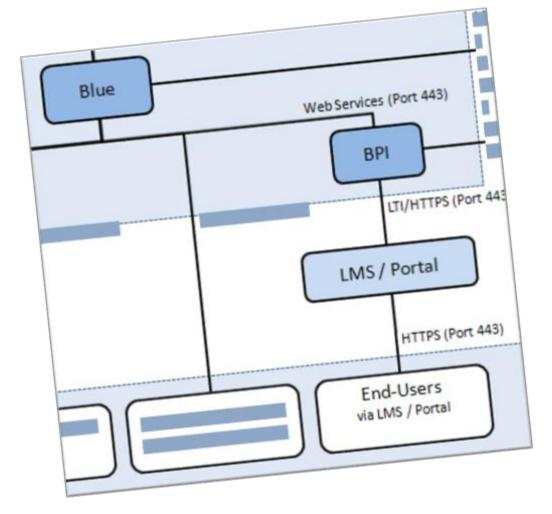
Overall experience

When/why did you start using Blue?

When/why did you start using your current LMS?

Describe the current integration between Blue and your LMS

- Deep vs LTI
- Student experience
- Faculty member experience













Real Estate on the LMS

Landing page

Course level

Pop up


Dedicated tab



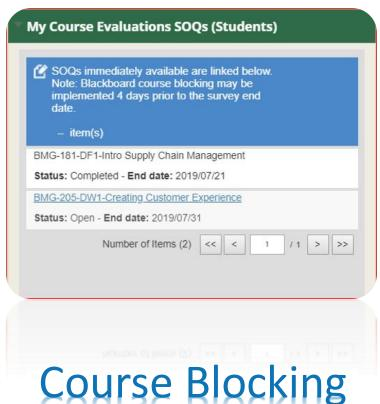












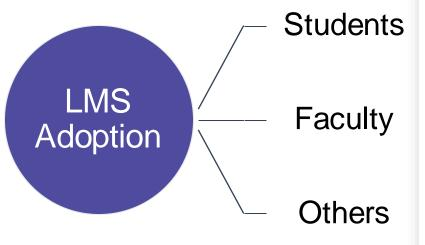
Leveraging the integration for response rate

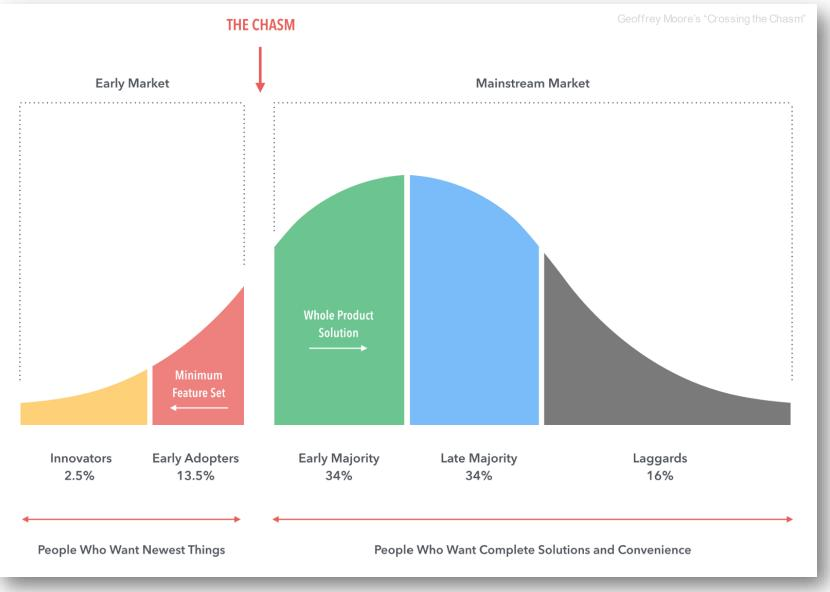




















What are things that Explorance can do better to help customers plan and implement Blue/LMS integration successfully?





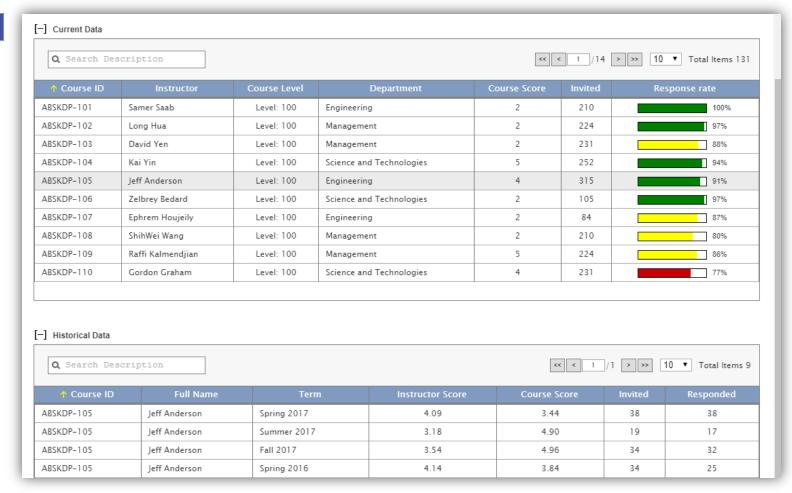






Do you share the results back with the students?

Feedback View









Change Management

Planning
People
Risks
Resources











Thank you

Do not forget to complete the survey ©



