

Nitin Sharma, Director of Product Management, Blue & Bluepulse Zelbrey Bedard, VP Product Operations









Products



blue

The Experience Management Platform



bluepulse

The Continuous Listening Solution



BlueML

The Comment Analysis Solution





The Survey Software for Anyone







What goes into the roadmap?





How is the roadmap organized?

Around the corner (1-4 months)

Level of confidence: >90%In advanced stages of development

In progress (4-8 mths)

- Level of confidence:
 60-70%
 In early to middle
- stages of development
 •Release date to be
- confirmed
 •Subject to change
- Subject to change based on market, feedback, etc.

Longer term (>8 mths)

- •Level of confidence: 30-45%
- •High-level themes
- •Release date to be determined
- Subject to change based on market, feedback, etc.









Roadmap





Blue 8

- Released on May 31st
- Incorporated many community feedback points Both Admin and End-user centric
- Monumental challenge handled in Explorance fashion
- Sets a new foundation on which we will improve and build upon







Administrative improvements

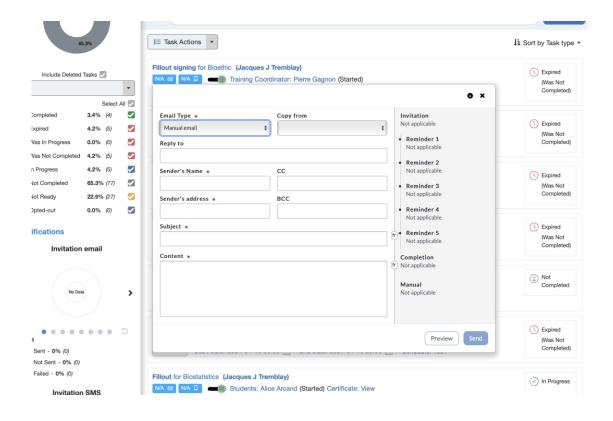
- Re-designed task configuration experience
 - Centralized settings, Customizable task titles, task list titles (Relational demographic support to address cross-listed courses)
- Multiple task schedules
 - Custom notifications & schedule conditions (per schedule)
- Expanded notification options
 - 5 reminders, Completion notification, SMS support in all notifications
- Task Management
 - Redesigned manual email/SMS layout, copy configured notification content

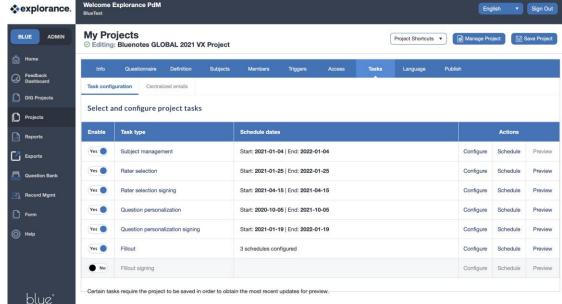




















New capabilities

- Self Enrolment
- Completion Certificates
- QR codes, Short links
 - Project & Subject level

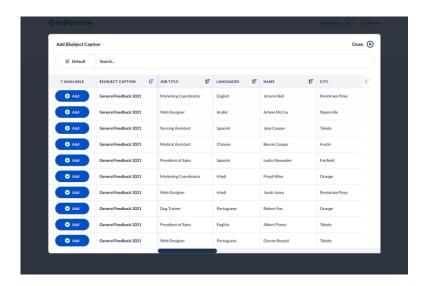


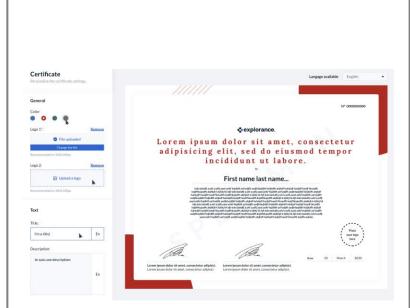




















Fillout

- Welcome page background image
- Fully responsive design
 - Refined UI/UX for all question types
- Refined Summary List
 - Partial status
- Thank you page
 - Display list of open tasks
 - Completion Certificates





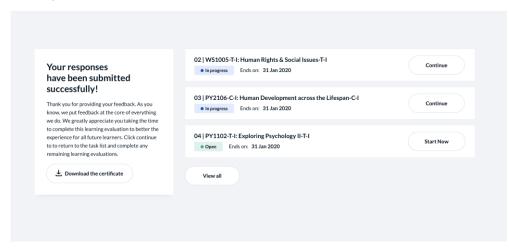


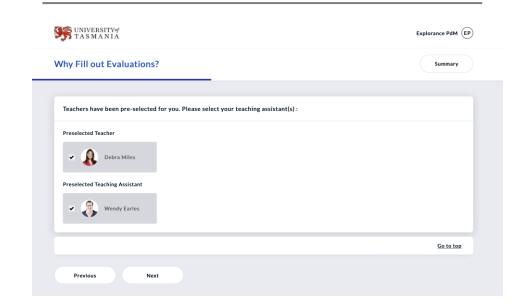


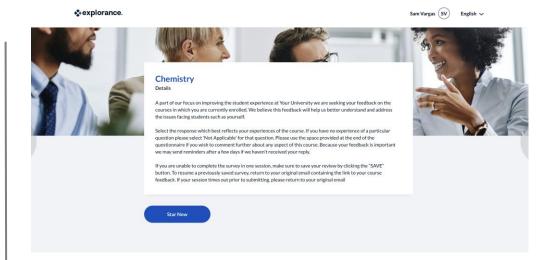
Bluenotes GLOBAL 2021

VIRTUAL EXPERIENCE

explorance.

















Question Personalization

- Table of Content
- Improved filtering
 - Core questions, modifiable questions
- Copy from previous Project
- Visual Min/Max limit
 - Overall
 - Section, sub-section level
- Multi-lingual default fallback

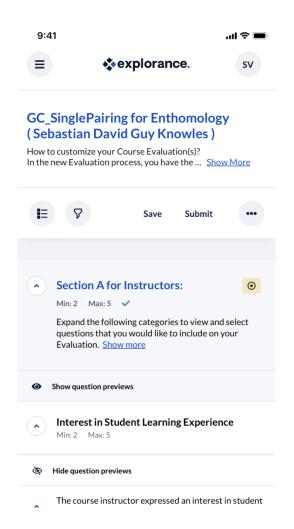


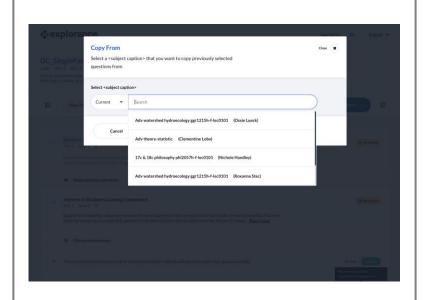


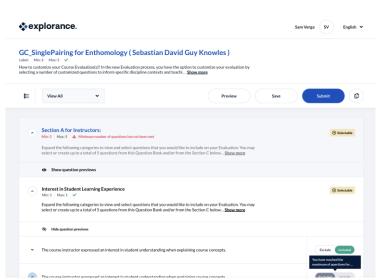




Bluenotes GLOBAL 2021 VIRTUAL EXPERIENCE















Rater Selection

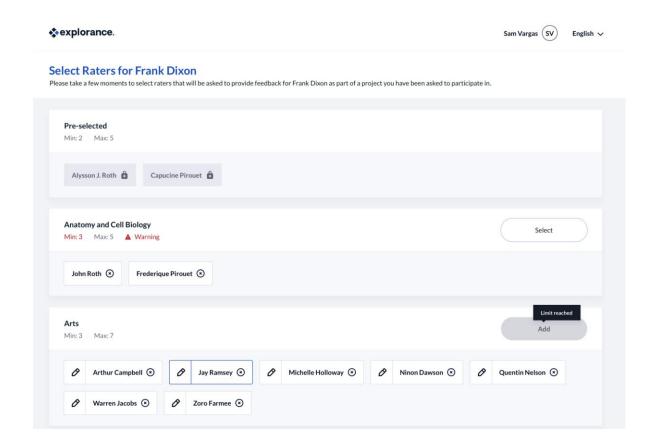
- Refined experience
 - User selection
 - Manual addition
- Rater quotas
- Drag & drop animations
- Submit/Update
 - Submit/ Update timestamp

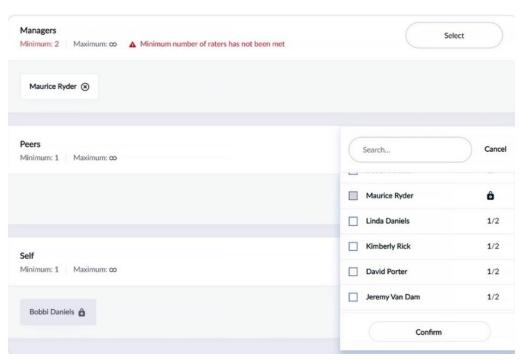




















Subject Management

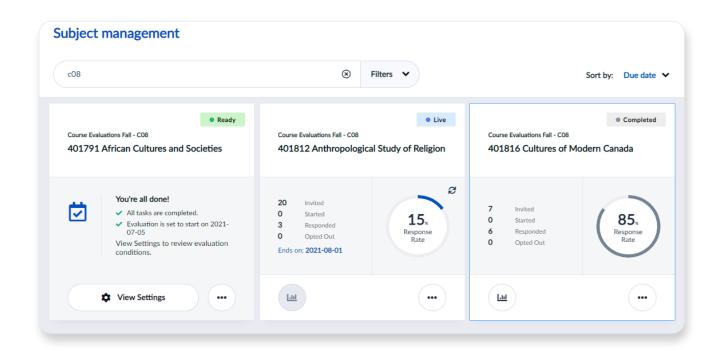
- New tile experience
- New SM status (Pending, Ready, Live)
- Streamlined configuration/task overview
- Detailed overlay when live
 - Response rate / invited list (optional)
- Show/Print QR code & shortlinks

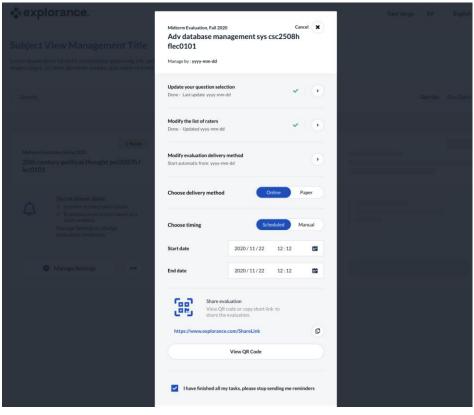




















Next

- 25+ language packs incl. Welsh, Catalan
- Self-Enrolment advanced filtering
- Fillout SST resizing refinements
- Blue Connector All Course Block (Canvas)







In progress

- New Blue Central landing page experience
 - Including Bluepulse tasks
- Report triggers Rater group level thresholds
- Refined Signing experience
- Redesigned Report Listing
 - Consolidated report configuration settings
- BI optimized exports





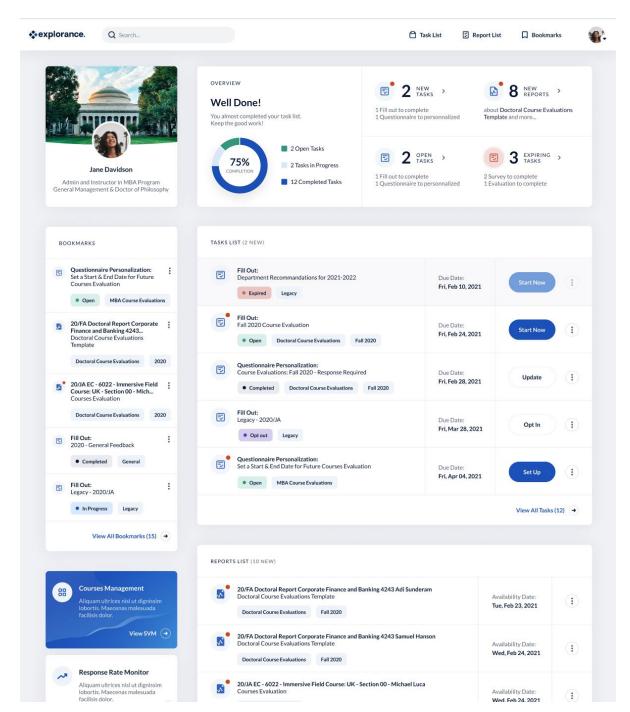




Bluenotes GLOBAL 2021

VIRTUAL EXPERIENCE

sexplorance.	Q Search	Report List	☐ Bookmarks
Reports V	Categories V Sub-categories V Tags V Date Range V Custom Filters V		∃ Advanced Filters
170 items for your Report	ts List		
REPORTS (10 N	EW) Show New Only Off	Sort by: Availabil	ity Date 🗸 🗓
<u> </u>	A Doctoral Report Corporate Finance and Banking 4243 Adi Sunderamz oral Course Evaluations Template toral Course Evaluations Fall 2020	Availability Tue, Feb 23,	
Docto	A Doctoral Report Corporate Finance and Banking 4243 Samuel Hanson oral Course Evaluations Template toral Course Evaluations Fall 2020	Availability Wed, Feb 2 4	
Cours	EC - 6022 - Immersive Field Course: UK - Section 00 - Michael Luca ese Evaluation A Course Evaluations	Availability Wed, Feb 2 -	•
Cours	EC - 6048 - Immersive Field Course: Israel; Section 00 - Paul Gompers ses Evaluation A Course Evaluations	Availability Wed, Feb 2 4	
Cours	EC - 6087 - Immersive Field Course: Africa - Section 00 - John Macomber es Evaluation A Course Evaluations	Availability Fri, Mar 03,	
Fall 20	20/FA Doctoral Report Accounting and Management Research Workshop 4251 Charles Wang Fall 2020 Course Evaluation Doctoral Course Evaluations Fall 2020 15A		Date: 2021
Fall 20	20/FA Doctoral Report Corporate Finance and Banking 4243 Adi Sunderam Fall 2020 Course Evaluation Doctoral Course Evaluations Fall 2020 15A		Date: 2021
Fall 20	A Doctoral Report Corporate Finance and Banking 4243 Samuel Hanson 020 Course Evaluation Total Course Evaluations Fall 2020	Availability Sat, Mar 04	





Longer term

- New Escalation & Alerts Task
- New Results Signing Task
 - In-the-moment results distribution and signing
- BlueML integration
- API enhancements







Explorance Help Center

Join the community, search the knowledge base, submit a request, and more.


Updates


User Guides

View the user guides for each product



Blue Help







★ Blue 8 Release Notes

The Help Center Turns it up a Notch

End of Support Notice: Blue v7.0 to v7.12

Help Center Changes!

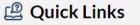
Retiring of Legacy Project Types



Bluepulse Help



BlueML Help



Blue Learning Webinars

Download Blue User Manuals

Connect with the Bluenotes Community

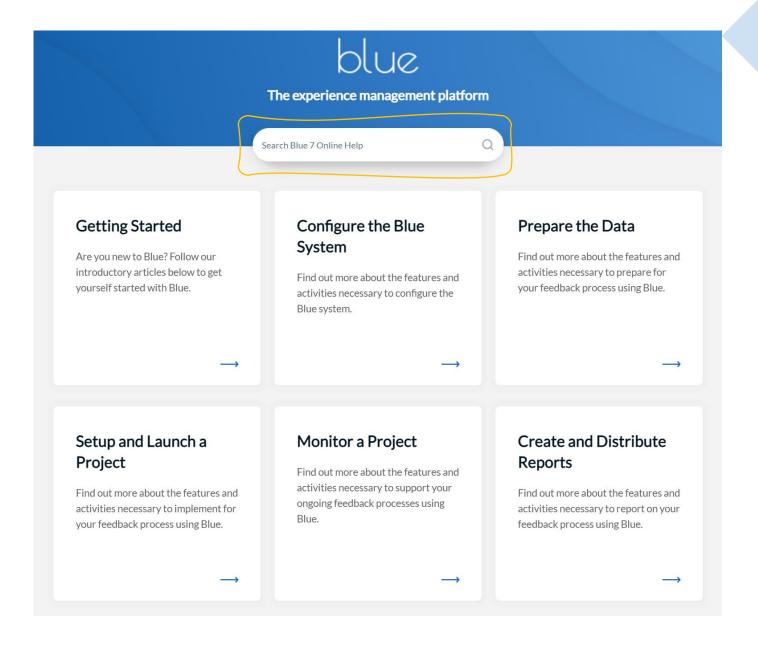


BAC Training Schedule

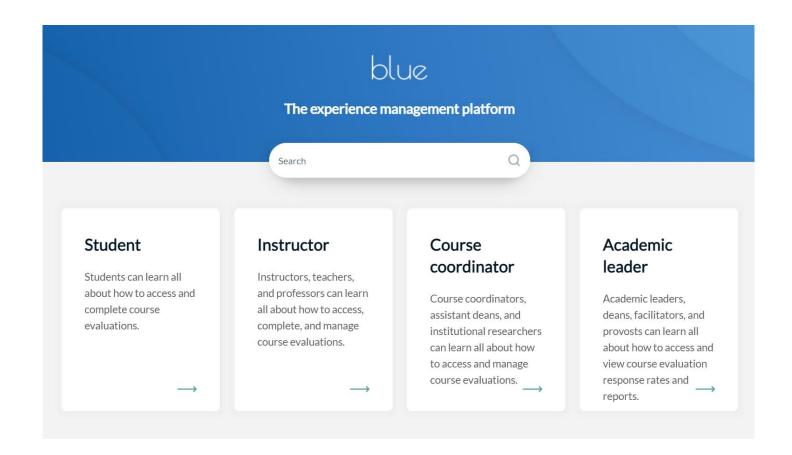
Blue 7 Help

Blue 7 user guides

- Downloadable
- Searchable
- Release notes included



New Tasks Guides:
Manuals for
your
participants

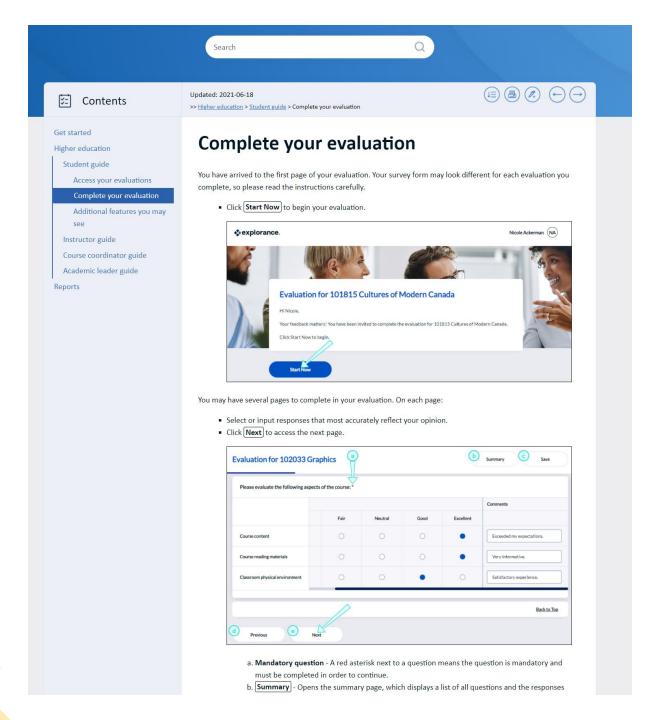




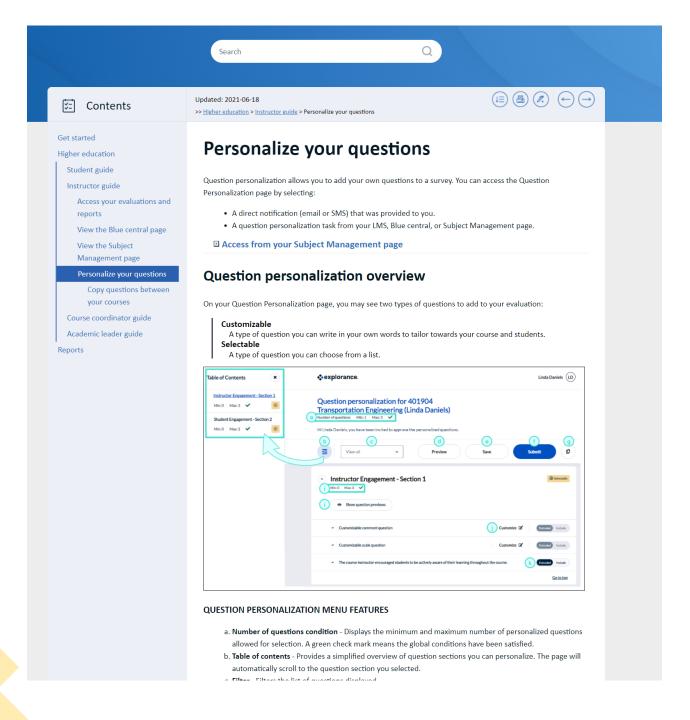




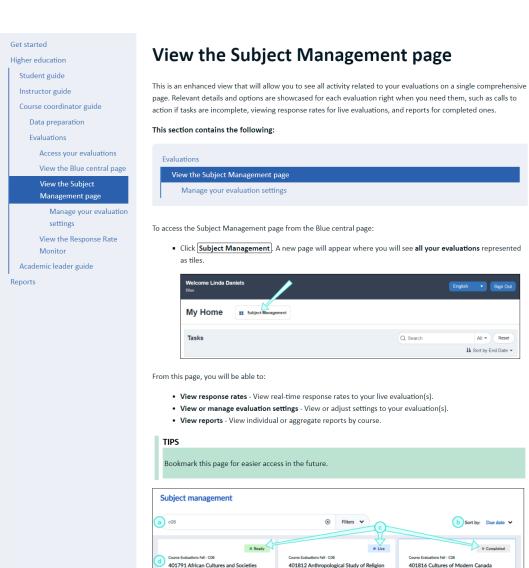
New Tasks Guide: Students



New Tasks Guide: Instructors




New Tasks Guide: Coordinators



All ▼ Reset Ii Sort by End Date ▼

New Tasks Guides: Manuals for your participants



blue

The experience management platform

Search

Student

Students can learn all about how to access and complete course evaluations.

Instructor

Instructors, teachers, and professors can learn all about how to access, complete, and manage course evaluations.

Course coordinator

Course coordinators, assistant deans, and institutional researchers can learn all about how to access and manage course evaluations.

Academic leader

Academic leaders, deans, facilitators, and provosts can learn all about how to access and view course evaluation response rates and reports.

How to

- Access tasks
- Complete tasks
- Access reports
- Use new Subject Management

FYI

- Focused on end-of-term and mid-term evaluation examples
- No log in required
- Will be updated w/ latest features

Explorance Help Center

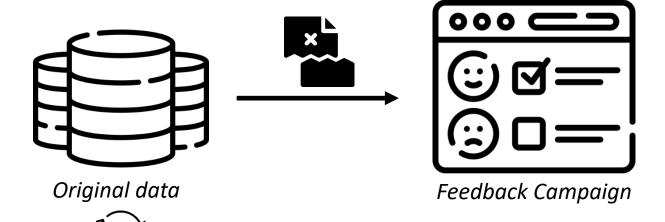
Join the community, search the knowledge base, submit a request, and more.

Updates

New look
Guides by product
Blue 7 guides fully available
Comprehensive task guides



Data integrity...



Wrong records

Outdated relationships Incorrect demographics







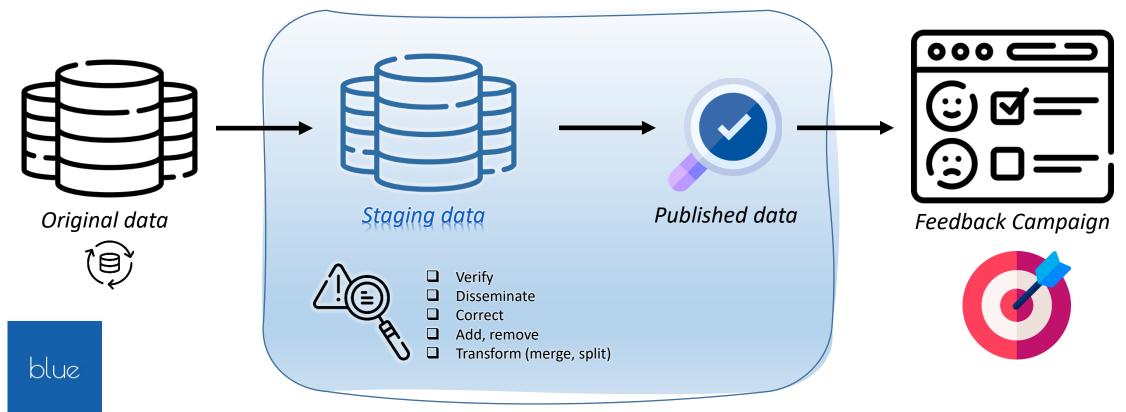






Data integrity...







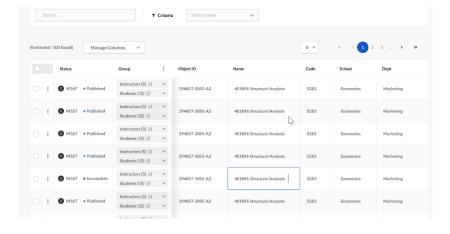




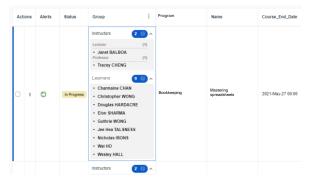




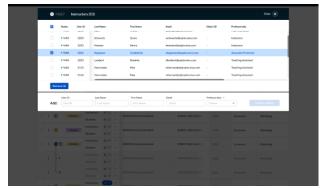
In-line edits



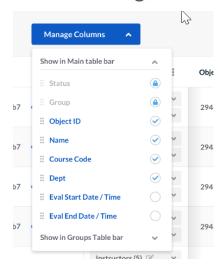
Quick roster check



New roster management



Column management



Tree view for merge/splits















- In-line edits
- Quick roster check (incl. roles)
- Column management
- New roster management
- Tree view for merge/splits
- Plus:
 - -General UI (sticky cols/rows, new icons, etc.) and
 - -Single user data source support

In progress

Mid 2022











Blue Dashboard v3 Roadmap

Built for	Version 2	rsion 2 Version 3	
Instructors	✓	✓	
System Administrator	✓	~	
Leadership (Provost, deans, dept. chairs, etc.)		✓	
Teaching & Learning		✓	
BI power users (Analysts, researchers, etc.)		✓	









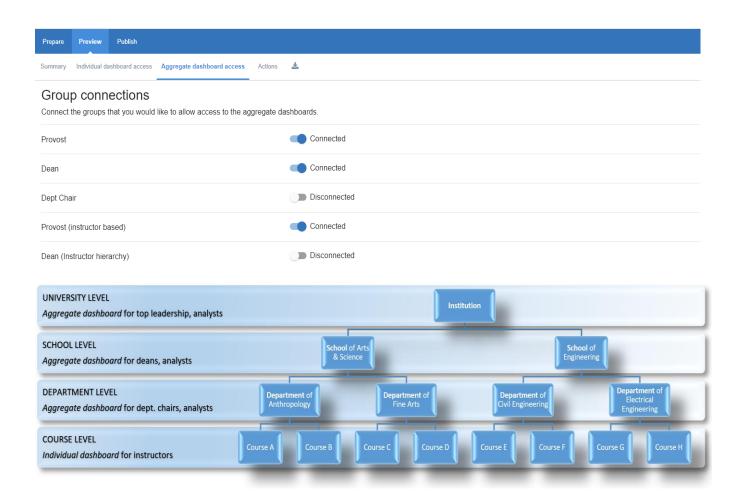


Blue Dashboard v3 Roadmap

Aggregate Dashboard Access

- Leverage your hierarchy
- Select groups
- Update users automatically







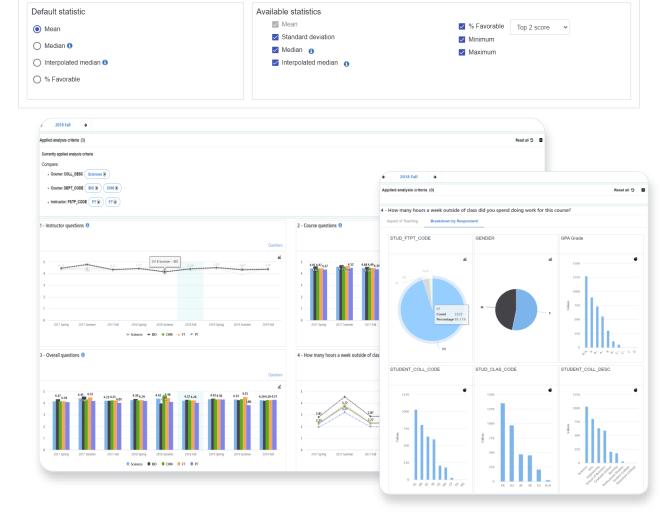






Blue Dashboard v3 Roadmap

- Access subject filtering (aggregate)
- Display more comparisons
- Leverage new stats: median, interpolated median, %fav













Blue Dashboard v3 Roadmap

- New aggregate dashboard
- Support for your organizational structure
- Subject filtering (aggregate)
- More comparisons
- New stats: median, interpolated median, %fav
- More

Around the corner Fall 2021









Roadmap



BlueX

Welcome to BlueX

BlueX, an online survey solution that helps you to easily build rich and engaging questionnaires, newsletters, Forms and more. With an intuitive user-friendly interface, creating, monitoring and managing your surveys is simple.

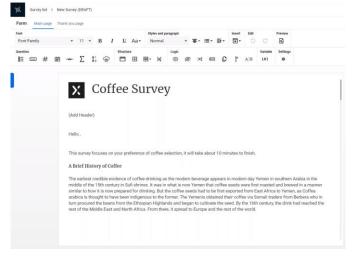
"Your creativity is your only real limit"

Highlight features:

- · Free-form editor
- 20+ question types
- 20 Predefined templates and themes
- Advanced Question logic
- Version control
- Survey Management features
- Customizable export









Roadmap: BlueX

Around the corner

- Updates to editor
 - Fluidity
 - Quick titles
 - Question ranking multiple
 - Constant sum on grid
- Open surveys w/ invitation on event
- Multilingual survey creation and management (French)

In progress

- Introducing reporting w/
 - Bar charts
 - Pie charts
 - Data tables
 - Comments
 - Cross-tabulation
 - Demographic filtering
- Reports embedded in the editor/survey!

Longer term

- Recurring surveys
- Quotas
- Heatmap & hotspot
- Qualtrics connector (logic+results)
- Folders
- Survey sharing









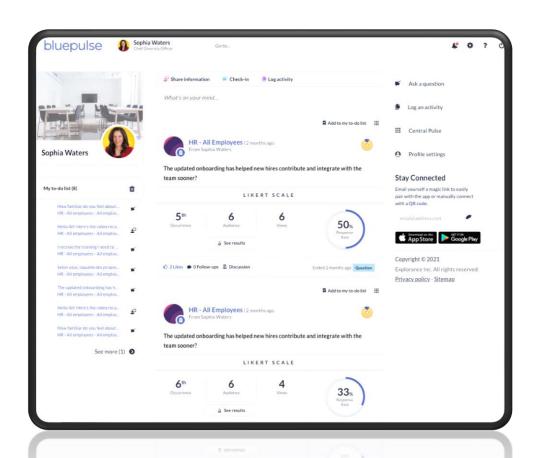
Roadmap

bluepulse



Bluepulse

The Continuous Listening Platform



- Check-in
- Follow-up
 - 2-way feedback
- Discussions
- Activity logging & Goals
- Mobile first experience





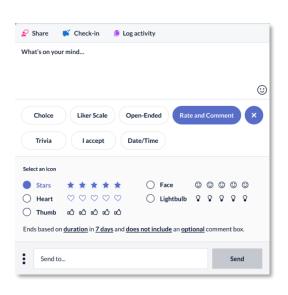




Bluepulse Roadmap

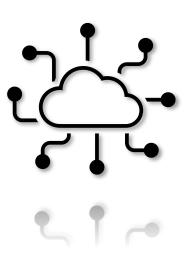
Recent

- Notifications when results are available
- Mandatory/non-mandatory comments



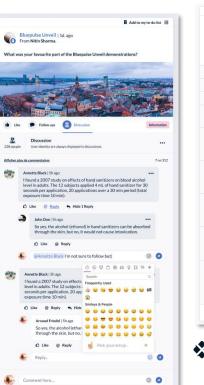
In progress

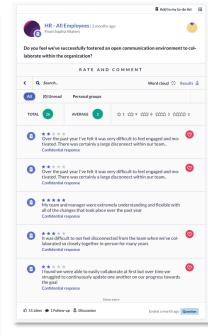
- New Blue Central landing page experience
 - Including Bluepulse tasks



Longer term

- Discussions 2.0
- BlueML integration
- Enhanced creation process









Roadmap



BlueML



Roadmap: BlueML

Recent

- Student Experience Categorization (SEC)*
- BlueML Dashboard includes
 - Employee Engagement Categorization (EEC)
 - Employee Learning Categorization (ELC)
 - Poloarity (POL)
 - Recommendation (REC) model
- Support for demographics
- Slice-and-dice
- Thresholds for comment categories (min/max)

*in beta

Next

- Widgets
- Drill-down by topic, subtopic
- Unique comment counter
- Custom categories
 - Virtual models (I.E Onboarding)
- Abbreviations and special organizational keywords
- Emotions model*
- Multilingual support*

*in beta

In progress + Longer term

- Topic indices (scoring)
- Action recommendations
- Text redaction
 - Offensive or custom
- New types of widgets
 - Aggregate analysis
 - Cross tabs
 - Time trends
 - Custom









Recap

New central landing page

DIG 3

BlueML

BlueX Quotas

Bluepulse leveraging Blue data

Help Center Updates

BlueML custom topics

Aggregate Dashboard

Task guides

QP copy from previous

Offensive text redaction

Escalation & Alerts

BlueX

BlueX reporting

Action recommendations

Blue Dashboard 3 Bluepulse Discussions 2.0

Manual email copy from

Emotions model





Analysis

Solution















Thank you!





