

#### Improving the Reporting of Evaluations Data



THE UNIVERSITY OF WAIKATO Te Whare Wananga o Waikato

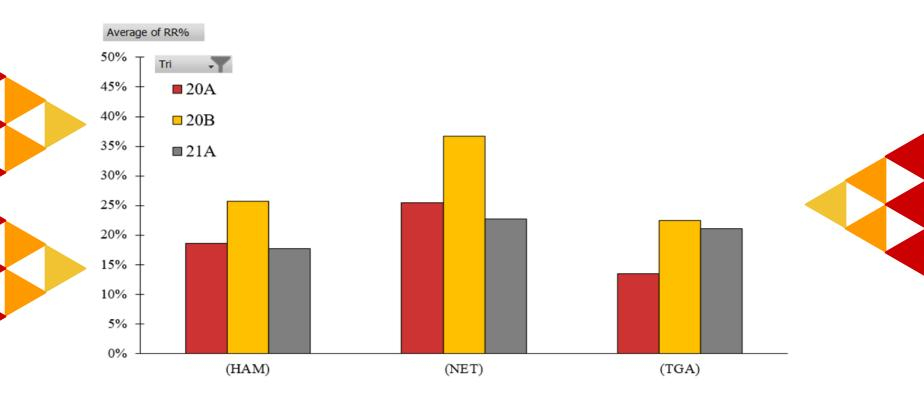
PRACTICAL CONSIDERATIONS

- □ Several "levels" of reporting required
- **Limited time for manual data manipulation & analysis**
- □ Use of CSV files straight from BLUE



## ANALYTIC CONSIDERATIONS

- □ Wide range of sample sizes
- Validity of the data
- Limitation of the data
- Accurate + clear portrayal to support data utilisation

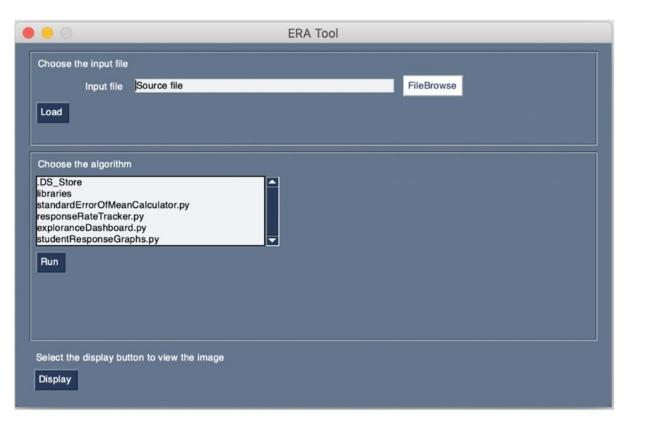




#### **Evaluations . Research . Analysis .**

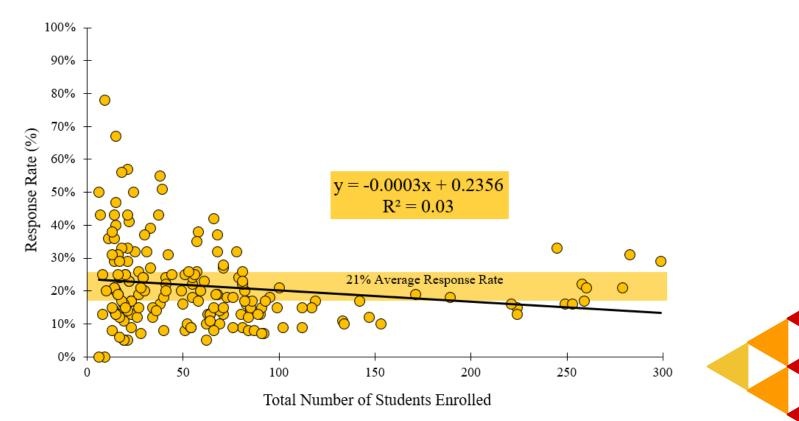


#### INTERFACE

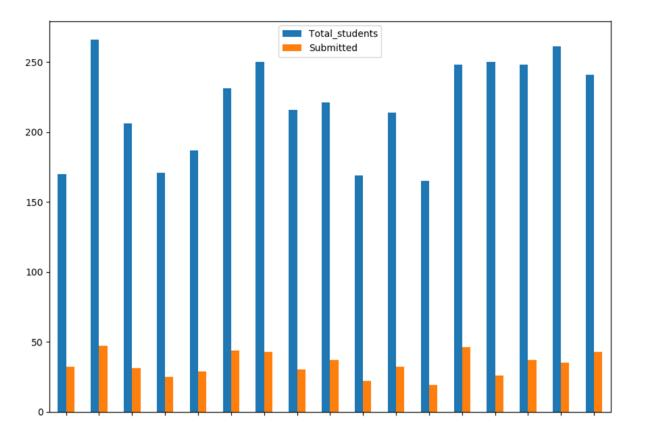




### RESPONSE RATE / PAPER SIZE

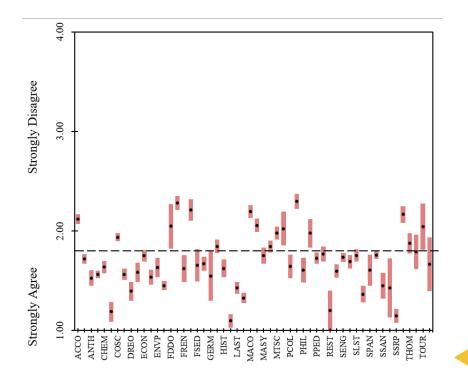


### RESPONSE RATE + TAZGETING



### REPORTING DATA VARIABILITY

S_Store raries	Question
ndardErrorOiMeanCalculator.py sonseRateTracker.py loranceDashboard.py dentResponseGraphs.py	Which Question would you like to check:
	OK Cancel





#### Better reporting of student's experience to staff

□ Incl. metrics that acknowledge what we *do not* know

□ Ability to strategically target our resources to increase

what we do know

Less team-time on Business As Usual tasks



# DATA ANALYTICS & EVALUATIONS

University of Waikato (evaluations@waikato.ac.nz)

Rahat Hasan (Team Lead)

Emma-Leigh Hodge (me! ehodge@waikato.ac.nz)

Eden Poihipi (Programming Support)