

A bit about Coventry

- In the middle of England
- Large motor industry
- Medieval cathedral

- Lady Godiva
- Being "sent to Coventry"



Coventry University



- Began as Coventry College of Design in 1843
- University status in 1992
- We now have
 - 4 faculties
 - UK campuses in Coventry, London and Scarborough
 - Global hubs in Rwanda, Brussels, China, Dubai and Singapore
 - Many international partners
 - Over 38,000 students (over half have identified as Black, Asian or Minority Ethnic)

Surveys



- Module Evaluation Questionnaire (MEQ)
 - Midway through each semester
 - Questions closely mirror the National Students Survey (NSS)
- Course Evaluation Questionnaire (CEQ)
- Local surveys
- We do not run a regular Teaching Staff Survey.....yet!

Our Move to Explorance Blue (full rollout Spring 2021)



We knew **what** was being said......but not the **characteristic** of who said it

Based upon one or all of the following:

- **∜**sex
- **⇔**age
- ethnicity

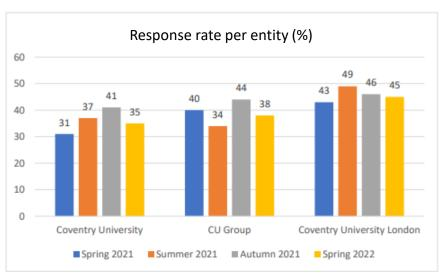
- declared disability
- entry qualification
- postcode (zip code)

Our long term goal is to use our increased understanding to achieve an equitable experience for our students

Coventry University Group Response Rates



Modules and Responses			
	Modules	Responses	
Spring 20/21	1,798		31,326
Summer 20/21	673		9,266
Autumn 21/22	1,933		37,539
Spring 21/22	1,960		33,994



Student Feedback

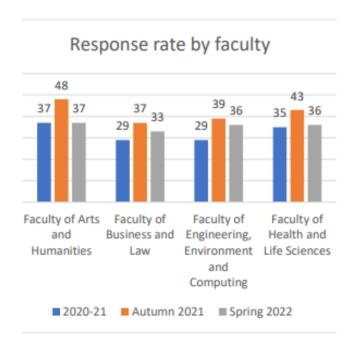


- 20 questions in total (9 groupings)
- Selected 3
 - Overall Satisfaction
 - Assessment and Feedback
 - Organisation and Management

	Overall	Assessment	Organisation
Spring 20/21	82%	82%	85%
Summer 20/21	87%	87%	87%
Autumn 21/22	86%	84%	87%
Spring 21/22	86%	85%	87%

Response Rates (%) – by faculty





Note:

- 2020-21 data is for both Spring and Summer
- Add+ excluded
- Start to see variations between faculty engagement

Student Feedback – by faculty



Overall Satisfaction

	FBL	FAH	EEC	HLS
Spring				
20/21	84%	83%	81%	81%
Summer				
20/21	88%	90%	87%	85%
Autumn				
21/22	88%	90%	85%	84%
Spring				
21/22	88%	87%	84%	84%

Coventry	
82%	
87%	
84%	
85%	

Student Feedback – by faculty



Assessment and Feedback

	FBL	FAH	EEC	HLS
Spring 20/21	83%	83%	81%	79%
Summer 20/21	88%	88%	86%	83%
Autumn 21/22	86%	88%	83%	81%
Spring 21/22	88%	86%	84%	82%

Coventry	
32%	
37%	
36%	
36%	

Student Feedback – by faculty



Organisation and Management

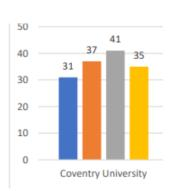
	FBL	FAH	EEC	HLS
Spring 20/21	87%	84%	85%	83%
Summer 20/21	89%	90%	87%	84%
Autumn 21/22	88%	90%	87%	85%
Spring 21/22	90%	88%	86%	84%

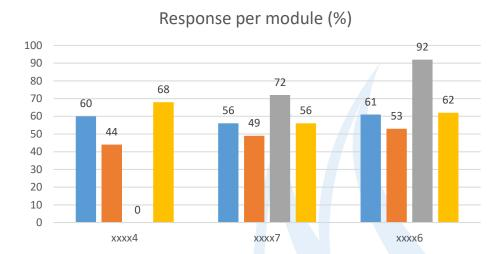
Coventry
85%
87%
87%
87%

[selected] Module response rates



Modules and Responses				
	xxxx4	xxxx7	хххх6	
Spring 20/21	95	78	227	
Summer 20/21	24	89	55	
Autumn 21/22	-	79	24	
Spring 21/22	132	146	320	





■ Spring 2020-2021 ■ Summer 2020-2021 ■ Autumn 2021-2022 ■ Spring 2021-2022

Student Feedback – selected modules



Overall Satisfaction

	xxx4	xxx7	xxx6
Spring			
20/21	86%	94%	94%
Summer			
20/21	75%	92%	94%
Autumn			
21/22	-	100%	100%
Spring			
21/22	70%	96%	96%

Coventry
82%
87%
84%
85%

Student Feedback – selected modules



Assessment and Feedback

	xxx4	xxx7	хххб
Spring			
20/21	85%	96%	93%
Summer			
20/21	86%	95%	91%
Autumn			
21/22	_	98%	97%
Spring			
21/22	68%	94%	95%

Coventry	
82%	
87%	
86%	
86%	

Student Feedback – selected modules



Organisation and Management

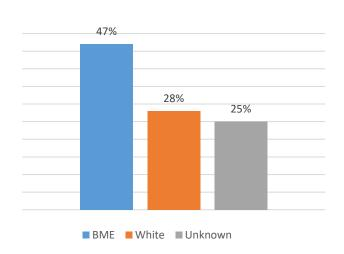
	xxx4	xxx7	xxx6
Spring			
20/21	85%	96%	95%
Summer			
20/21	78%	94%	94%
Autumn			
21/22	_	98%	98%
Spring			
21/22	70%	94%	95%

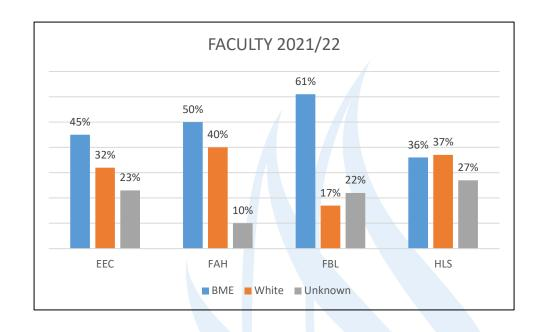
Coventry	
85%	
87%	
87%	
87%	

Ethnicity – Student Population



Total Student Population 2021/22

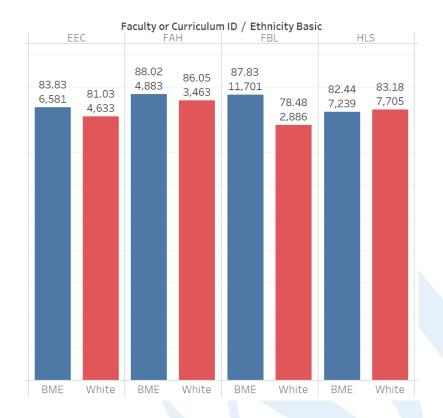




Ethnicity – Overall Satisfaction

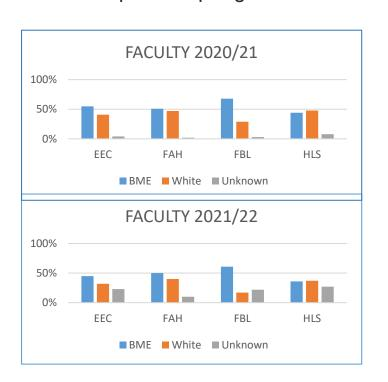


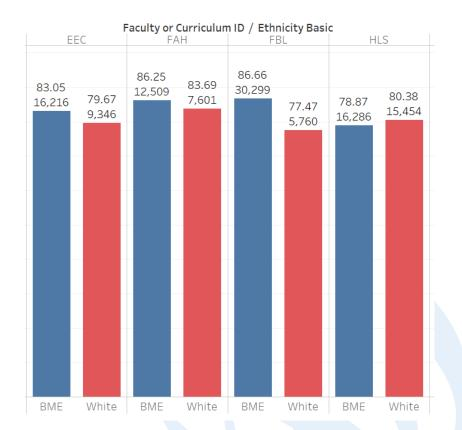




Ethnicity – Assessment and Feedback

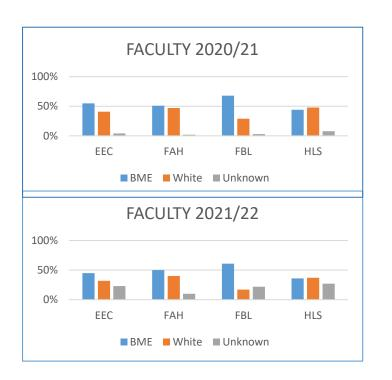


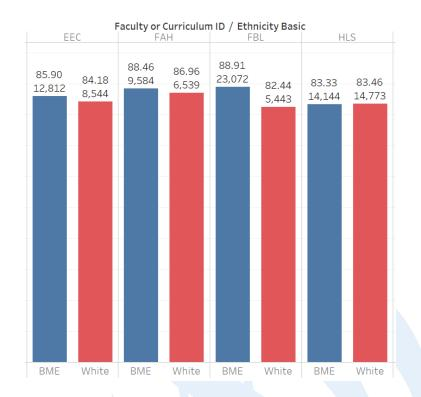




Ethnicity – Organisation and Management



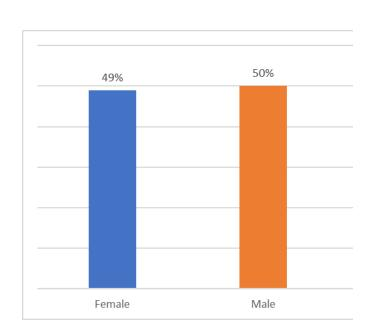




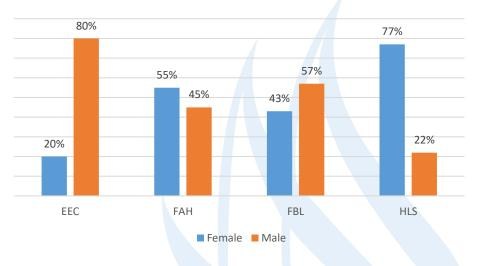
Gender – Student Population



Total Student Population 2021/22

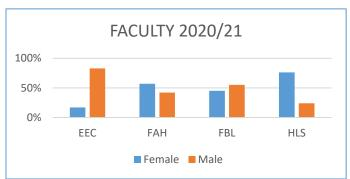


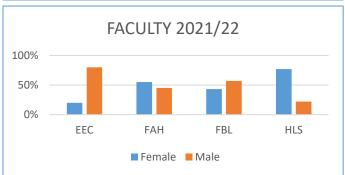
FACULTY 2021/22



Gender – Overall Satisfaction



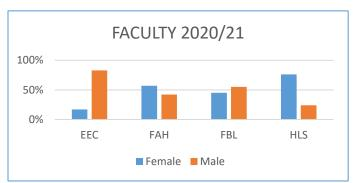


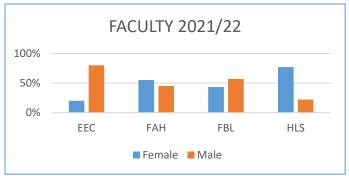


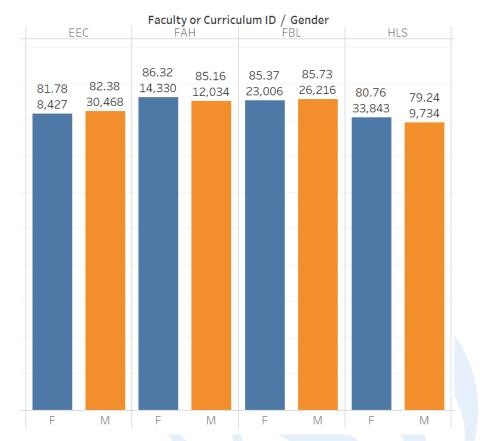


Gender – Assessment and Feedback






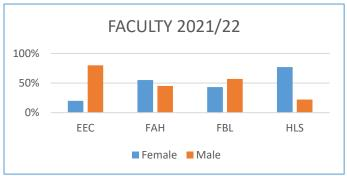


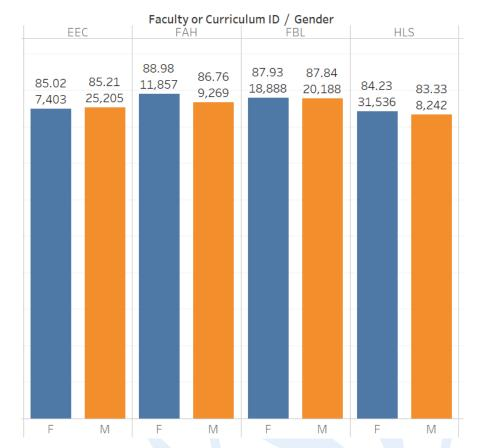


Gender – Organisation and Management





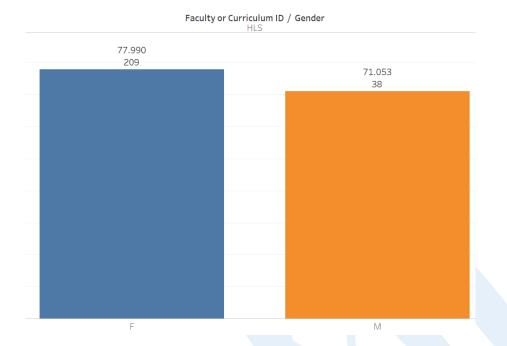




Gender – Module xxxx4 Overall Satisfaction



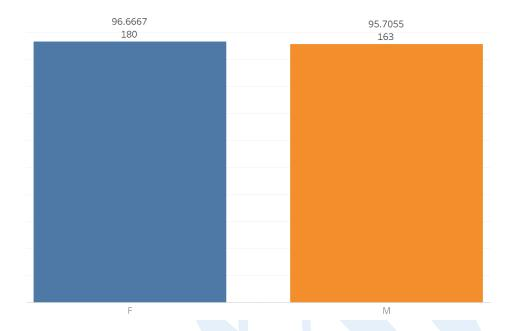
- 268 Female students
- 54 Male students



Gender – Module xxxx6 Overall Satisfaction



- 185 Female students
- 168 Male students



Gender – Module xxxx7 Overall Satisfaction

Coventry University

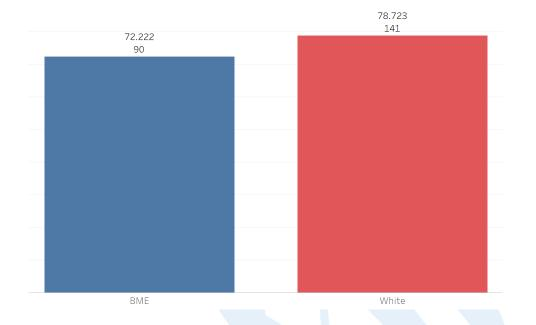
- 25 Female students
- 211 Male students



Ethnicity – Module xxxx4 Overall Satisfaction



- 125 BME students
- 181 White students



Insights / actions



Faculties

- Moving to confidential has not significantly decreased response rates
- Variations in response rates across faculty and survey period
- Summer survey lower number of modules, higher satisfaction

Selected Modules

- Large cohorts and high response rates make it easier to attribute satisfaction rates
- Able to compare satisfaction against response rates across each survey period

Student Characteristics



- The rate of response for BME and White students is comparable
- White students are generally LESS satisfied with the exception of the one faculty where white students are the slight majority
- Both the rate of response and student satisfaction is comparable across gender
- For selected modules
 - Satisfaction is 6% lower for male students where they are a significant minority (Module xxx4 54 male 268 female)
 - This contrasts with a 4% higher satisfaction where there is a significant female minority (Module xxx7 211 male 25 female)
 - BME students are 6% less satisfied than white students (Module xxx4 125BME, 181White)

Next steps



- 'Iron out' data permissions
- Task and finish group non-responders according to ALL student characteristics
- Student group to evaluate survey instructions (language, tone, etc)
- Use data to support disparities, for example the 1st and 2:1 awarding gap between black and white students



Gold for outstanding teaching and learning

No.1 Modern Universit in the Midlands

Guardian University Guide 2021

Top 30 in the World for International Students

QS World Hankings 202