I Have My Report, Now What? From Passive to Active Engagement!



John Jordi, Ph.D. Instructional Assessment Coordinator Center for Teaching Excellence

https://gatorevals.aa.ufl.edu/ Jordi@aa.ufl.edu









Agenda



State of Reporting



Current Reporting



Future Reporting and Pie in the Sky Ideas



Next Steps and Q&A









State of Reporting at UF

Faculty

- Individual Aggregated
- Individual by Class
- Response Rate
- Instructor Dashboard

Administrato rs

- Department
- College
- Response Rate Export
- Instructor below 50%
 Response Rate
- Department Summary
- College Summary





Students and Public

Tableau Public
 Dashboard





Sample Quantitative Report

Comparative Evaluation Results

University Core Instructor Evaluation Questions

	Response Rate	Mean	ІМ	DPT Mean	DPT IM	College Mean	College IM
The instructor was enthusiastic about the course.	77.8%	4.95	4.98	4.73	4.87	4.67	4.84
The instructor explained material clearly and in a way that enhanced my understanding.	77.8%	4.77	4.90	4.55	4.79	4.51	4.76
The instructor maintained clear standards for response and availability (e.g. turnaround time for email, office hours, etc.)	77.8%	4.91	4.96	4.71	4.86	4.65	4.83
The instructor fostered a positive learning environment that engaged students.	77.8%	4.89	4.96	4.65	4.84	4.61	4.82
The instructor provided prompt and meaningful feedback on my work and performance in the course.	77.8%	4.74	4.89	4.56	4.80	4.50	4.77
The instructor was instrumental to my learning in the course.	77.8%	4.79	4.92	4.52	4.81	4.43	4.75
Overall	77.8%	4.84	-	4.62	-	4.56	-

University Core Course Evaluation Questions

	Response Rate	Mean	IM	DPT Mean	DPT IM	College Mean	College IM
Course content (e.g., readings, activities, assignments) was relevant & useful.	78.1%	4.48	4.63	4.46	4.60	4.41	4.54
The course fostered regular interaction between student and instructor.	78.1%	4.32	4.51	4.28	4.52	4.15	4.39
Course activities and assignments improved my ability to analyze, solve problems, and/or think critically.	78.1%	4.45	4.62	4.40	4.59	4.34	4.52
Overall, this course was a valuable educational experience.	78.1%	4.58	4.72	4.54	4.69	4.44	4.61
Overall	78.1%	4.46	-	4.42	-	4.34	-









Sample Quantitative Report

Percentages Evaluation Results

University Core Instructor Evaluation Questions

	%(1)	%(2)	%(3)	%(4)	%(5)	Count	Mean		SD
The instructor was enthusiastic about the course.	0.3%	0.0%	0.7%	2.4%	96.6%	295	4.95	5.00	0.32
The instructor explained material clearly and in a way that enhanced my understanding.	0.3%	0.7%	3.1%	13.2%	82.7%	295	4.77	5.00	0.56
The instructor maintained clear standards for response and availability (e.g. turnaround time for email, office hours, etc.)	0.3%	0.0%	0.7%	6.8%	92.2%	295	4.91	5.00	0.37
The instructor fostered a positive learning environment that engaged students.	0.3%	0.0%	2.0%	5.8%	91.9%	295	4.89	5.00	0.43
The instructor provided prompt and meaningful feedback on my work and performance in the course.	0.3%	0.7%	5.4%	12.2%	81.4%	295	4.74	5.00	0.62
The instructor was instrumental to my learning in the course.	0.7%	1.0%	3.7%	8.1%	86.4%	295	4.79	5.00	0.62

University Core Course Evaluation Questions

	%(1)	%(2)	%(3)	%(4)	%(5)	Count	Mean		SD
Course content (e.g., readings, activities, assignments) was relevant & useful.	0.3%	2.0%	4.7%	35.5%	57.4%	296	4.48	5.00	0.71
The course fostered regular interaction between student and instructor.	0.7%	2.4%	11.1%	35.5%	50.3%	296	4.32	5.00	0.82
Course activities and assignments improved my ability to analyze, solve problems, and/or think critically.	0.3%	2.7%	6.1%	33.8%	57.1%	296	4.45	5.00	0.76
Overall, this course was a valuable educational experience.	0.0%	0.3%	4.7%	31.1%	63.9%	296	4.58	5.00	0.60











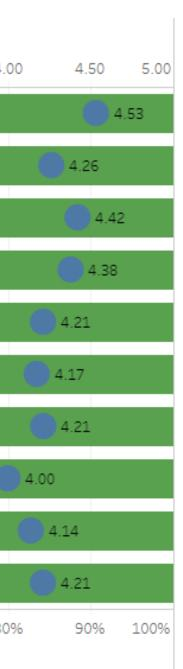
Tableau Public Reporting

GatorEvals Public Data

The instructor explained material clearly and in a way that enhanced my understanding. The instructor maintained clear standards for response and availability (e.g. turnaround time for The instructor fostered a positive learning environment that engaged students. The instructor provided prompt and meaningful feedback on my work and performance in the course. The instructor was instrumental to my learning in the course. Course content (e.g., readings, activities, assignments) was relevant & useful. The course fostered regular interaction between student and instructor.		Avg. Response Value								
University Core Questions	0.00	0.50	1.00	1.50	2.00	2.50	3.00	3.50	4.0	
The instructor was enthusiastic about the course.										
The instructor explained material clearly and in a way that enhanced my understanding.										
The instructor maintained clear standards for response and availability (e.g. turnaround time fo.										
The instructor provided prompt and meaningful feedback on my work and performance in the cour.										
The instructor was instrumental to my learning in the course.										
The course fostered regular interaction between student and instructor.										
Course activities and assignments improved my ability to analyze, solve problems, and/or think cri.										
Overall, this course was a valuable educational experience.										
	0%	10%	20%	30%	40%	50%	60%	70%	809	
					% of Total (Count of Resp	ponse Value			







Term	
(AII)	•
C !!	
College	
(AII)	-
Department	
(AII)	-
(01)	
Coure Number	
(AII)	•
5 F	
Instructor Name	
(AII)	•





State of Reporting



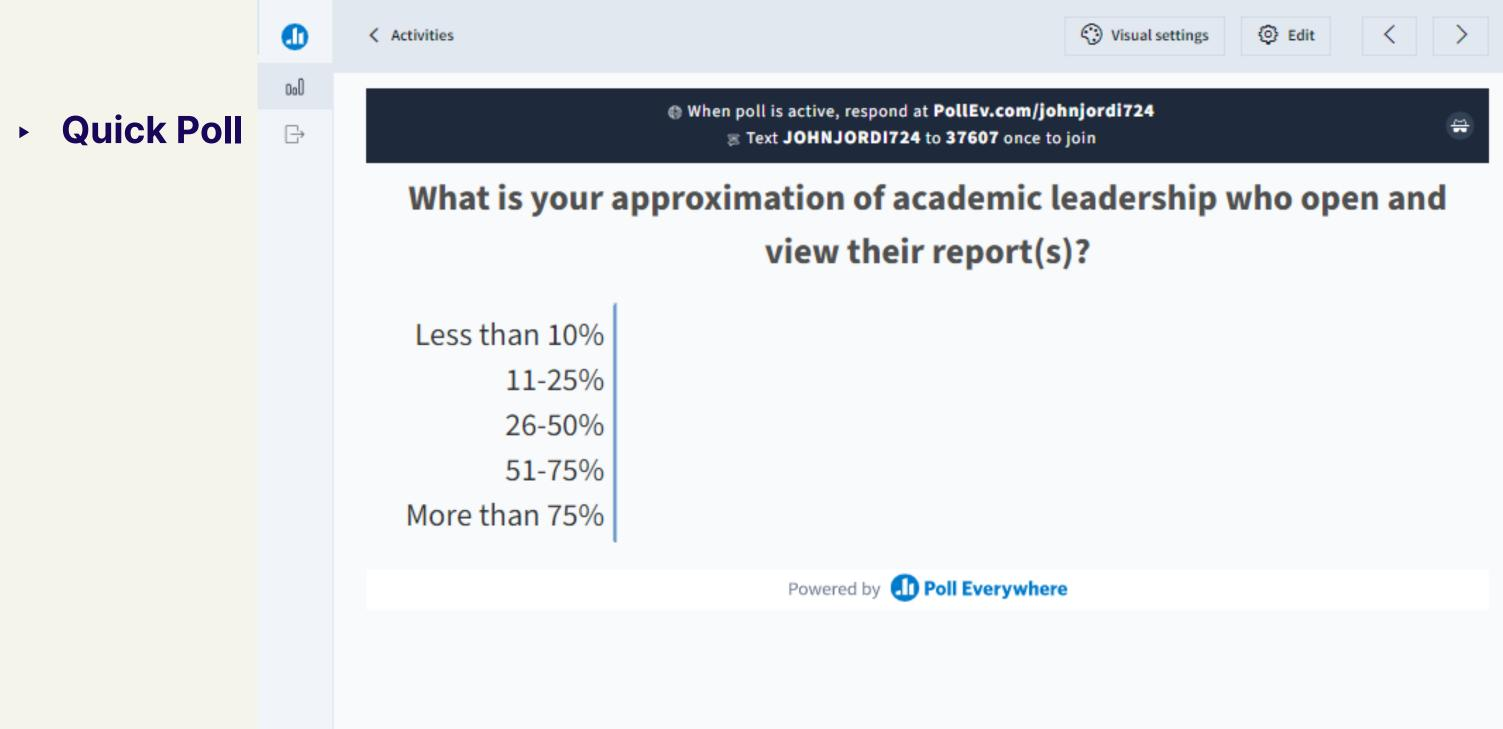








State of Reporting



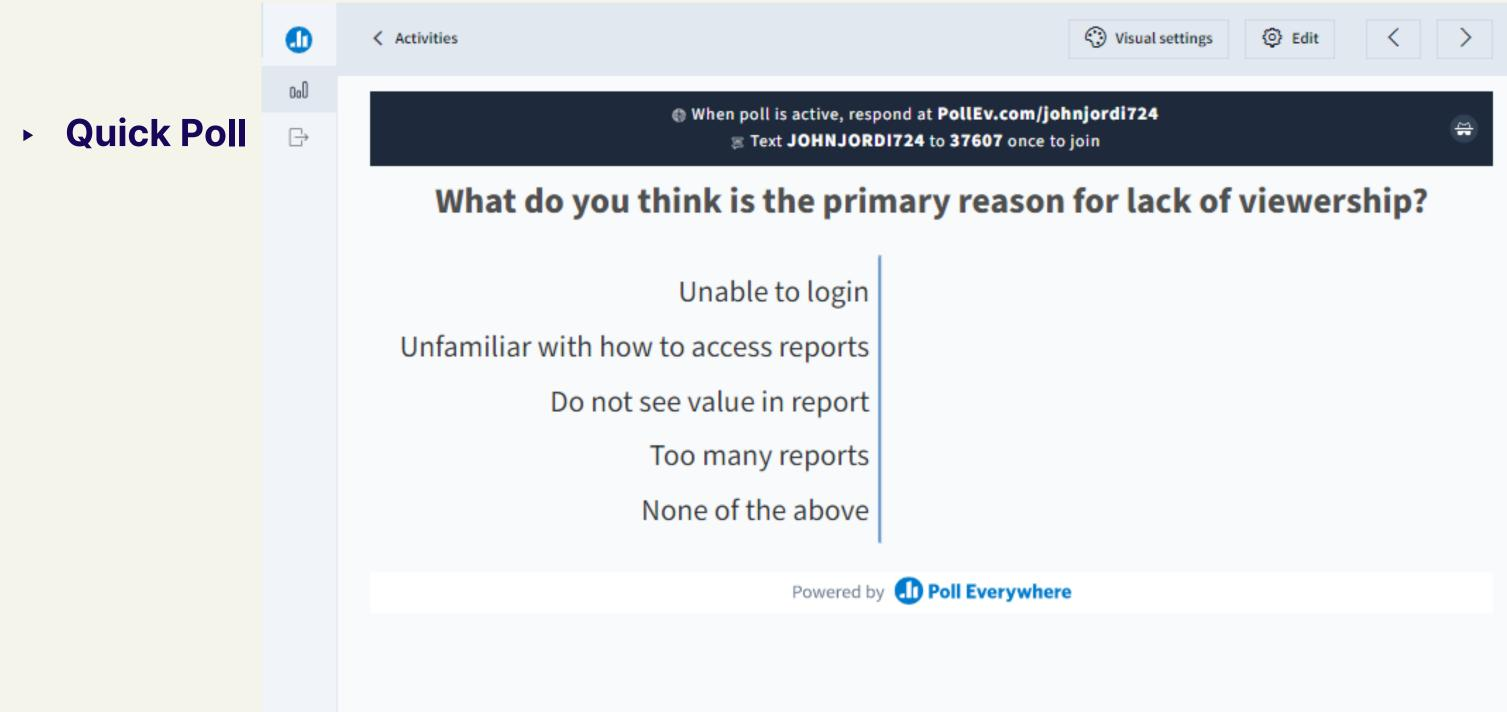









State of Reporting



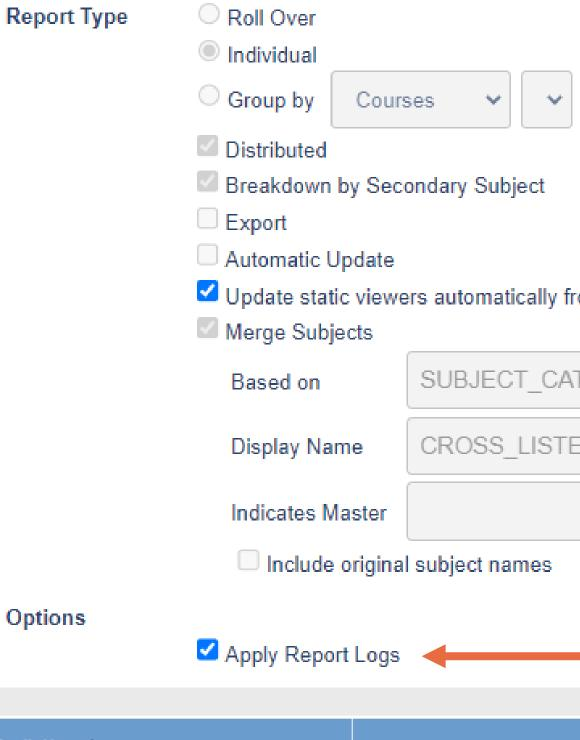








Report Log Settings in Blue





Given name Family Name ▲ .

PDF

PDF

PDF

Log

LOG

LOG





Update static viewers automatically from project group definition


	SUBJECT_CATALOG	*
ame	CROSS_LISTED_COMMON	~
Master		~
e origina	l subject names	
ort Logs		
	1	<u>'ime</u>
Mon, Jun	27, 2022, 09:40	





Enhancement Request to Blue

А	В	С	D	E	Н	I.	J
User ID	Module	Module ID	Submodule	Submodule ID	Action	Timestamp	Impersonator ID
Data4_test user@ufl.edu	REPORT	abcdefghijklmnop	Spring 2022	TEST	READ	7/21/2022 11:42	
Data4_test user@ufl.edu	REPORT	abcdefghijklmnop	Spring 2022	TEST	READ	7/21/2022 11:42	John Jordi










I Have My Report, Now What?

How do we help faculty/administrators with these reports?

- Currently, reports are passive
 - Faculty and/or admin read over
 - What ACTIONABLE takeaways can we provide?









Blue Reporting Technique

Resources for Faculty (CTE)

teach.ufl.edu/events-and-workshops/
Blue Help Center ③ CTE Events
 Cognos ④ CTE Google Drive
 GatorEvals
 Cherwell
 Cherwell
 T4
 L Blue Sandbox
 Canvas ③ #NWL Escape Box ③ Coursera
 BPl
 Hediasite
 Blue Connector
 Contert for Teopolation
 For Teopolation
 For Teopolation
 For Teopolation
 For Teopolation
 For Teopolation
 For Teopolation
 For Teopolation
 For Teopolation
 For Teopolation
 For Teopolation
 For Teopolation
 For Teopolation
 For Teopolation
 For Teopolation
 For Teopolation
 For Teopolation
 For Teopolation
 For Teopolation
 For Teopolation
 For Teopolation
 For Teopolation
 For Teopolation
 For Teopolation
 For Teopolation
 For Teopolation
 For Teopolation
 For Teopolation
 For Teopolation
 For Teopolation
 For Teopolation
 For Teopolation
 For Teopolation
 For Teopolation
 For Teopolation
 For Teopolation
 For Teopolation
 For Teopolation
 For Teopolation
 For Teopolation
 For Teopolation
 For Teopolation
 For Teopolation
 For Teopolation
 For Teopolation
 For Teopolation
 For Teopolation
 For Teopolation
 For Teopolation
 For Teopolation
 For Teopolation
 For Teopolation
 For Teopol

Center for Teaching Excellence

Ignite. Inspire. Innovate.

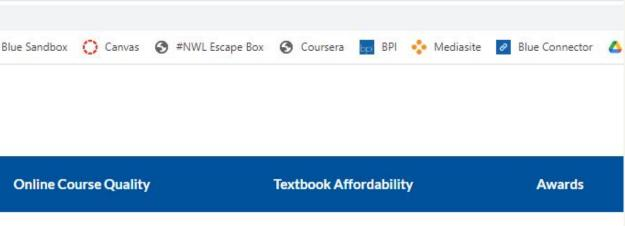
s and Workshops	Grow Your Teaching	Resources	Ċ
	Home / Events and Works	shops	
			Evei



The Center for Teaching Excellence works to keep faculty, staff, and teaching assistants connected and informed. Our goal is to help bring faculty members together to share ideas and resources, strengthen teaching, and to maximize learning. Graduate students are also welcome to participate. Browse through our teaching events and workshops to find ways we can support you.







ents and Workshops





Blue Reporting Tage thriques for Faculty

Report Comments

INTRODUCTION

Teaching is a fundamental purpose of the University of Florida and the dissemination of new knowledge in our classrooms, studios, and clinics enables our students and trainees to fully explore their intellectual boundaries. The following report aggregates your student feedback data. We would also like to share upcoming workshops and resources to support your teaching needs. Thank you for your continued great work!

Chris Hass, Ph.D. Associate Provost for Academic and Faculty Affairs

Re	Resources for Faculty							
Workshop Title	Office	Date						
Effective Feedback	Center for Teaching Excellence	July 5 th , 2022						
<u>Ensuring Usability in</u> <u>Online Courses</u>	UF Faculty/GA Development Events	July 11 th , 2022						
<u>Engaging Online</u> <u>Learners</u>	CITT	August 29 th , 2022						
<u>Course Mapping</u> <u>Camp</u>	UFIT e-learning Support	Two Days						
<u>e-Learning @UF:</u> Build & Design	UFIT e-learning Support	Three Hours						









Enhancement Request

- Trigger workshops/resources based on questions.
- Trigger workshops/resources based on calculated values in any table or block.
- Trigger workshops/resources if value in Department or College mean is below a certain value.
- Highlight those with high values for teaching awards in their respective college/department.
- UF + Quality Matters course review/award.

Report Comments

Teaching is a fundamental purpose of the University of Florida and the dissemination of new knowledge in our classrooms, studios, and clinics enables our students and trainees to fully explore their intellectual boundaries. The following report aggregates your student feedback data. We would also like to share upcoming workshops and resources to support your teaching needs. Thank you for your continued great work!

Chris Hass, Ph.D. Associate Provost for Academic and Faculty Affairs

Resources for Faculty

Workshop Title	Office	Da
Effective Feedback	Center for Teaching Excellence	July 5 th , 202
<u>Ensuring Usability in</u> <u>Online Courses</u>	UF Faculty/GA Development Events	July 11 th , 20
<u>Engaging Online</u> <u>Learners</u>	CITT	August 29 th
<u>Course Mapping</u> <u>Camp</u>	UFIT e-learning Support	Two Days
<u>e-Learning @UF:</u> Build & Design	UFIT e-learning Support	Three Hours










Tableau Heat Map

		5 11 0 0 4 0	E 11 0 0 0 0	5 11 00001			Carria a 2022	
		Fall 2019	Fall 2020	Fall 2021	Spring 2020	Spring 2021	Spring 2022	
2+ INSTRUCTOR_NAME			-	1				
							4.813	
			3.935				4.957	
							5.000	
					4.583	4.889	5.000	
		4.072						
							4.134	
			4.664		4.397	4.775	4.653	
	Course							
	Instructor	3.861						
	Course		3.378					
	Instructor		3.706					
	Course			4.201				
	Instructor			4.585				
	Course			4.457	4.324			
	Instructor			4.635	4.664			
	Course					3.125		
	Instructor					3.167		
	Course					3.125		
	Instructor					2.917		
	Course		4.033		4.028			
	Instructor		4.122		4.269			
	Course		4.500	4.594				
	Instructor		4.265	4.677				
	Course				4.450			
	Instructor				4.533			
	Course	4.152			4.104			
	Instructor	4.455			4.537			
	Course	4.190	4.221	4.547	4.578		3.870	
	Instructor						4.467	
	2+ ▼ INSTRUCTOR_NAME - - - - - - - - - - - - - - - - - - - - - - - - - - - - - - - - - - - - - - - - - - - - - - - - - - - - - - - - - - - - - - - - - - - - - - - - - -	Course Instructor Course Instructor Course Instructor Course Instructor Course Instructor Course Instructor Course Instructor Course Instructor Course Instructor Course Instructor Course Instructor Course Instructor Course Instructor Course Instructor Course Instructor Course Instructor Course Instructor Course Instructor	Course InstructorCourse InstructorCourse InstructorCourse InstructorCourse InstructorCourse InstructorCourse InstructorCourse InstructorCourse InstructorCourse InstructorCourse InstructorCourse InstructorCourse InstructorCourse InstructorCourse InstructorInstructorCourse InstructorInstructorCourse InstructorInstructorCourse InstructorInstructorCourse InstructorInstructorCourse InstructorInstructorCourse InstructorInstructorCourse InstructorInstructorCourse InstructorInstructorCourse InstructorInstructorCourse InstructorInstructorCourse InstructorInstructorCourse InstructorInstructorCourse InstructorInstructorCourse InstructorInstructorCourse InstructorInstructorCourse InstructorInstructorCourse InstructorInstructorCourse InstructorInstructorCourse InstructorInstructorCourse InstructorInstructorInstructorCourse InstructorInstructor	\$+ • INSTRUCTOR_NAME QUESTION August 1 Course 3.847 3.935 Instructor 3.935 3.935 Course 4.092 1 Instructor 4.072 4.250 Instructor 4.064 4.664 Course 3.732 1 Instructor 3.861 3.378 Course 3.378 1 Instructor 3.861 3.706 Course 1 1 Instructor 4.031 1 Course 1 1 1 Instructor 4.033 1 1 Course 1 1 1 Instructor 4.033 1 1 Course 1 1 1	2+ • INSTRUCTOR_NAME QUESTION 3.847 Course 3.935 3.847 Instructor 3.935 3.935 Course 1.000 3.935 Course 4.092 1.000 Instructor 4.092 1.000 Course 4.092 1.000 Instructor 4.001 1.000 Course 3.732 1.000 Instructor 3.861 3.706 Course 3.378 1.000 Instructor 3.706 4.201 Instructor 3.706 4.201 Instructor 3.705 4.201 Instructor 3.706 4.201 Instructor 3.706 4.585 Course 1.000 4.585 Course 1.000 4.635 Course 1.0000 4.635 Course 1.0000 4.635 Course 1.0000 4.635 Course 4.033 1.0000 Instructor 4.201 4.594 Instructor	* INSTRUCTOR_NAME QUESTION 3.847 Course 3.847 Instructor 3.935 Course 4.375 Instructor 4.583 Course 4.092 Instructor 4.072 Course 4.250 Instructor 4.664 Course 3.732 Instructor 3.861 Course 3.732 Instructor 3.861 Course 3.736 Instructor 3.706 Course 3.706 Course 3.706 Instructor 3.706 Course 3.706 Instructor 4.635 Instructor 4.635 Course 4.457 Instructor 4.635 Course 1 Instructor 4.635 Course 1 Instructor 4.635 Course 4.033 Instructor 4.265 Course	2+ • INSTRUCTOR_NAME QUESTION A A A A A A A A A A A A A A A A A A A A A A A A A A A A A A A A A A A A A A A A A A A A A A A A A A A A A A A A A A A A A A A A A A A A A A A A A A A A A A A A A A A A A A A A A A A A A A A A A A A A A A <tha< td=""></tha<>	









Blue Reporting Technique

Heat Map for College/Department Administrators

Allow department ٠ chairs/deans to see faculty/courses that might be struggling.

University Core Instructor Evaluation Questions

SUBJECT_CATALOG	Last Name	First Name	Q1	Q2	Q3	Q4	Q5	Q6
Overall			4.77	4.47	4.66	4.63	4.48	4.53
ABE3000C)	4.90	3.95	4.65	4.55	3.90	3.90
ABE3212C / ABE6649C			4.83	4.25	4.42	4.42	4.33	4.50
ABE3652C / ABE5653 / ABE6615			4.92	4.77	4.92	4.81	4.73	4.85
ABE4034		(5.00	4.67	4.33	4.67	4.33	4.67
ABE4043C / ABE4932 / ABE6933	(4.89	4.63	4.63	4.63	4.37	4.47
ABE4043C / ABE4932 / ABE6933			4.79	4.63	4.63	4.63	4.37	4.53
ABE4932 / ABE5707C			4.40	4.40	4.40	4.40	4.60	4.60
ABE4932 / ABE6933			5.00	4.40	5.00	5.00	4.80	4.40
ABE5009			4.00	3.60	4.80	3.80	3.80	4.00
ABE6649C	1		4.71	4.57	4.57	4.71	4.71	4.71
ABE6649C			4.88	4.75	4.75	4.75	4.63	4.63
ABE6931 / ABE6986			4.60	4.30	4.30	4.40	4.10	4.10
AGG5607			4.80	4.80	5.00	5.00	5.00	5.00
AGG5607			5.00	4.80	4.80	5.00	5.00	5.00

- Q1: The instructor was enthusiastic about the course.
- Q2: The instructor explained material clearly and in a way that enhanced my understanding.
- Q3: The instructor maintained clear standards for response and availability (e.g. turnaround time for email, office hours, etc.)
- Q4: The instructor fostered a positive learning environment that engaged students.
- Q5: The instructor provided prompt and meaningful feedback on my work and performance in the course.
- Q6: The instructor was instrumental to my learning in the course.







CONTRACTOR OF



Enhancement Request

- Need ability to sort by ٠ Instructor Name.
- System combines all ٠ sections/courses of the instructor.
- Sort by lowest to highest ٠ score.
- **Create threshold where only** show scores below a threshold - potentially by department/college.

University Core Instructor Evaluation Questions

SUBJECT_CATALOG	Last Name	First Name	Q1	Q2	Q3	Q4	Q5	Q6
Overall			4.77	4.47	4.66	4.63	4.48	4.53
ABE3000C)	4.90	3.95	4.65	4.55	3.90	3.90
ABE3212C / ABE6649C			4.83	4.25	4.42	4.42	4.33	4.50
ABE3652C / ABE5653 / ABE6615			4.92	4.77	4.92	4.81	4.73	4.85
ABE4034		· · · · · · · ·	5.00	4.67	4.33	4.67	4.33	4.67
ABE4043C / ABE4932 / ABE6933	(4.89	4.63	4.63	4.63	4.37	4.47
ABE4043C / ABE4932 / ABE6933			4.79	4.63	4.63	4.63	4.37	4.53
ABE4932 / ABE5707C			4.40	4.40	4.40	4.40	4.60	4.60
ABE4932 / ABE6933			5.00	4.40	5.00	5.00	4.80	4.40
ABE5009			4.00	3.60	4.80	3.80	3.80	4.00
ABE6649C	1		4.71	4.57	4.57	4.71	4.71	4.71
ABE6649C		-	4.88	4.75	4.75	4.75	4.63	4.63
ABE6931 / ABE6986			4.60	4.30	4.30	4.40	4.10	4.10
AGG5607			4.80	4.80	5.00	5.00	5.00	5.00
AGG5607			5.00	4.80	4.80	5.00	5.00	5.00

- Q1: The instructor was enthusiastic about the course.
- Q2: The instructor explained material clearly and in a way that enhanced my understanding.
- Q3: The instructor maintained clear standards for response and availability (e.g. turnaround time for email, office hours, etc.)
- Q4: The instructor fostered a positive learning environment that engaged students.
- Q5: The instructor provided prompt and meaningful feedback on my work and performance in the course.
- Q6: The instructor was instrumental to my learning in the course.







CONTRACTOR OF



What's Next?

✓ What are the major gaps in current reports? ✓ How do we track longitudinal data for faculty, staff, and administration? ✓ How do we see the 'forest' through the trees'? ✓ What other research questions can be answered using evaluations data to assist faculty with improving their courses?

