



Customizing Evaluation Calendars and Reporting Using Live URL Data Feeds and Blue API

Hayder Hamandi, Joshua Armes, Laura Woodward, and Darin Ellis

For more information email laurawoodward@wayne.edu








Course schedules are changing

Customized course schedules

Ongoing changes to data fields









Custom integrations

Blue

Banner

COGNOS





Automation

- Data Flows
- From Banner to Blue
- Blue to Data Warehouse





Data Flows

Data source:
Banner

Survey implementation:
Blue

Data transformation: Python

Data warehousing: ODS

Secure hierarchical reporting: COGNOS









Data source: Banne

Live URL Data
Feeds allow us to
easily adapt to
ongoing updates
from the
departments.

Courses close, faculty change, and students reschedule Survey implementation: Blue

Linkages populate the tasks which go out as part of the evaluation, including students, faculty, and course information











Data Flow: Blue to Data Warehouse

- ETL (export, transform, and load)
- Process the data for standardization and calculations.

Data transformation:

Python

Data warehousing: ODS

 Evaluation data goes into our data warehouse for confidential safe-keeping, and availability for ongoing analyses Official reports, with automated security rules take this data feed and make it available securely, following confidentiality rules, to university partners

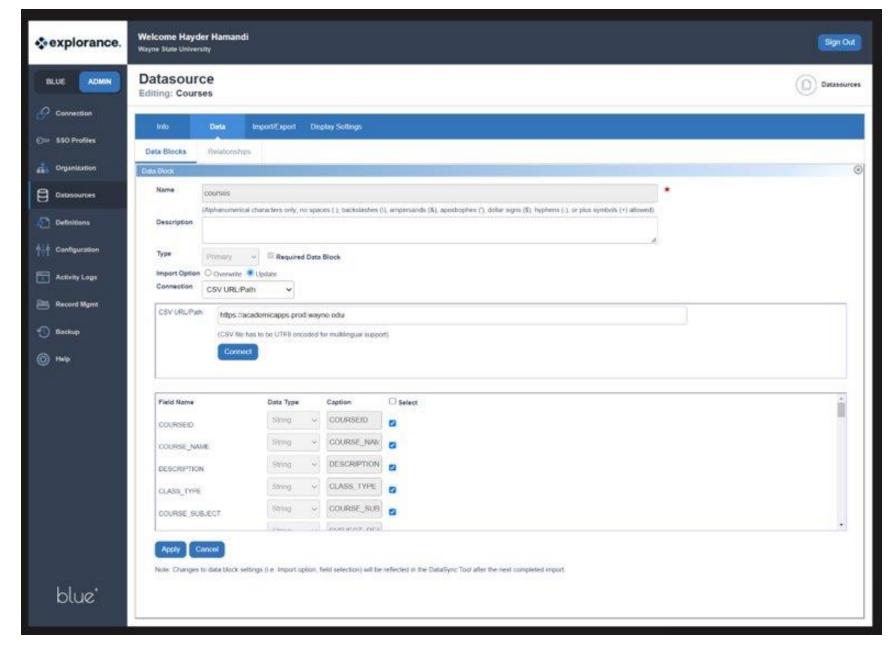
Secure hierarchical reporting: COGNOS











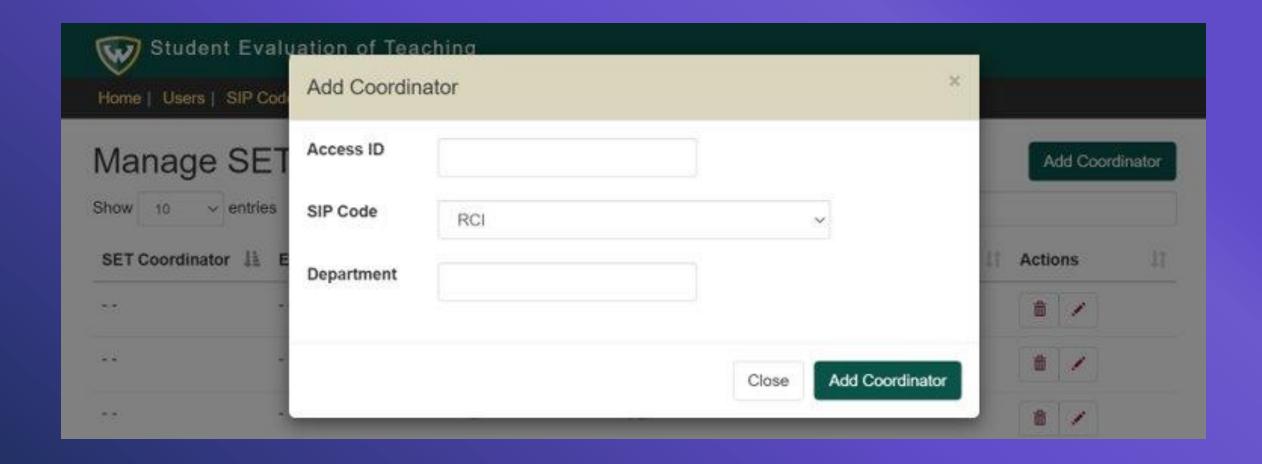








Those who we give special privileges are added here



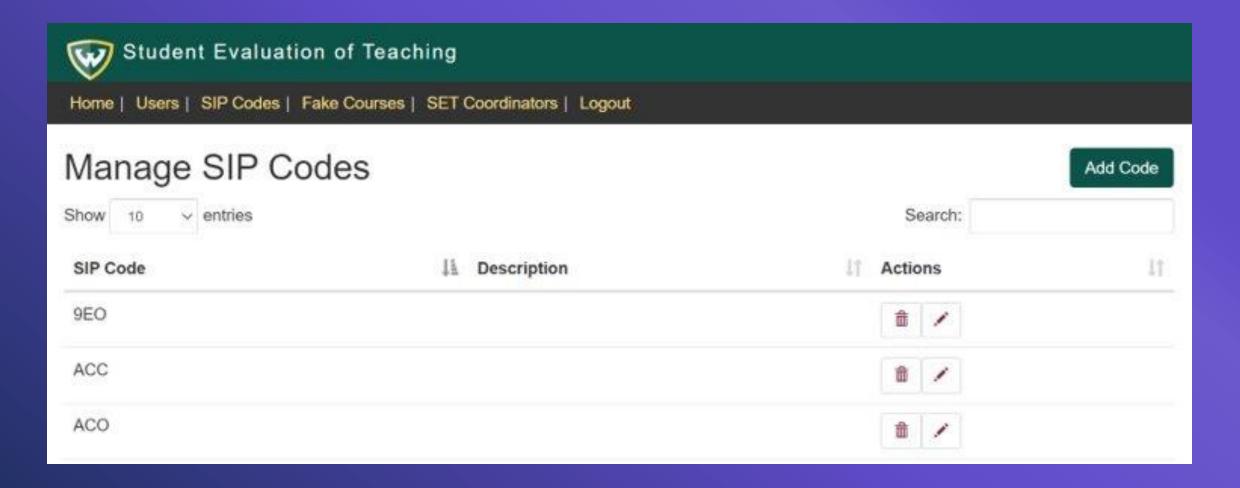








We can use this to add sip codes as they change











Survey implementation: Blue

 Linkages populate the tasks which go out as part of the evaluation, including students, faculty, and course information Fill out task (students complete)

Subject view task (faculty view-response rate dashboard)

Report view privilege (faculty)

Subject view management (SET coordinators)

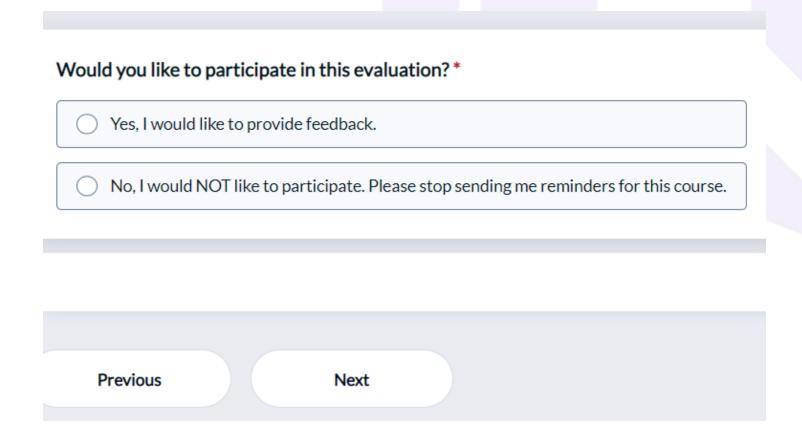






New approach for students who do not want to participate

- How to use triggers to selectively hide questions
- Make sure the participation question is mandatory
- Show how they can be used in a traditional student evalua tion survey.











Data transformation: Python

Calculations

 We process the data to create medians, means, standard deviations, standardized rounding approaches, frequencies, and the mean sum which is unique to our university.

Automation

• These rules are set to run in the background automatically using Python.











Data warehousing: ODS

 Evaluation data goes into our data warehouse for confidential safe-keeping, and availability for ongoing analyses







Secure hierarchical reporting: COGNOS

 Official reports, with automated security rules take this data feed and make it available securely, following confidentiality rules, to university partners.













Conclusion

Don't be afraid to try these new options in Blue.

They can streamline your approach to adapt to modern changes to course registration systems.

We recommend the CSV URL/path approach in the data source section of Blue.







Thank you.

Any questions?

